Xpress In Focus: Issue 30 - Two Ways: Suspension Search Made Simple

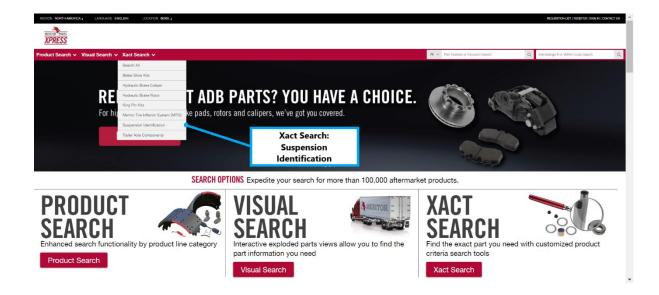


January 2023

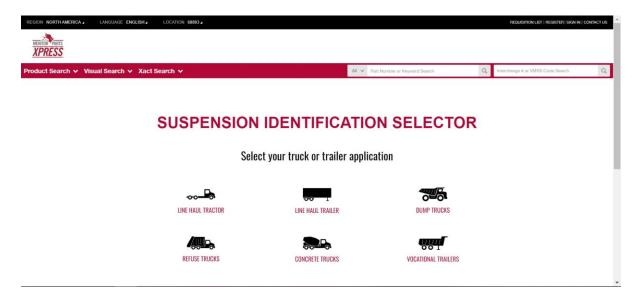
Two Ways: Suspension Search Made Simple

Finding the right component for a suspension can be a headache. On **MeritorPartsXpress**, we make it easy. With multiple search methods, only a few clicks stand between you and the component you're searching for.

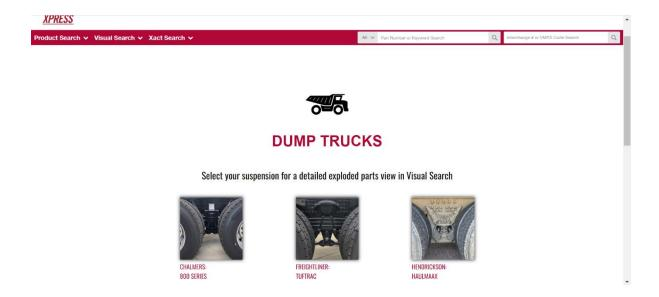
1) <u>Xact Search</u>. From the red navigation bar, select Xact Search, or use the Xact Search button on the home page. Next, select Suspension Identification to view the Suspension Identification Selector.



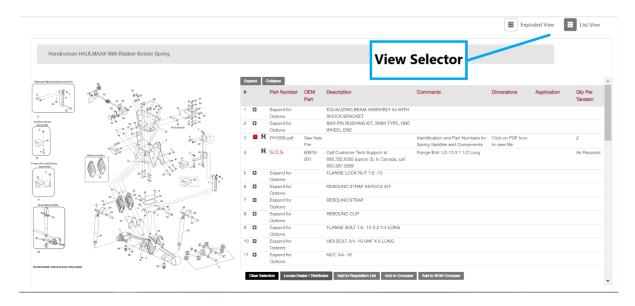
From the <u>Suspension Identification Selector</u>, select the specific truck or trailer application.



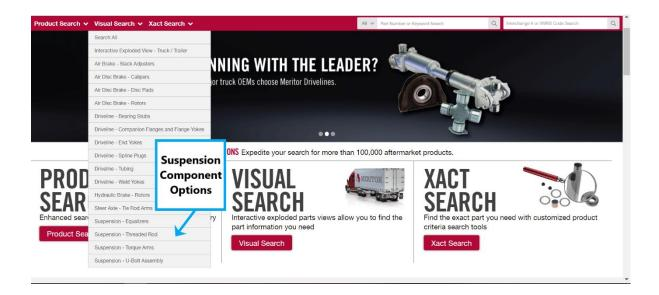
Select the suspension application:



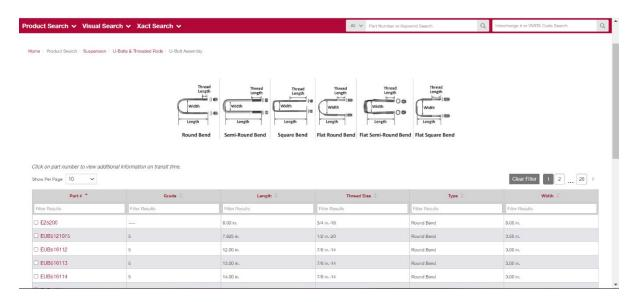
You now have access to our interactive exploded view and list view of the suspension.



2) <u>Visual Search</u>. In addition to the exploded view, Visual Search offers descriptive visuals of suspension <u>equalizers</u>, <u>threaded rods</u>, <u>torque arms</u>, and <u>u-bolt assemblies</u>. To access, simply select Visual Search in the red navigation bar or by utilizing the Visual Search button on the homepage. Next, select 1 of the 4 suspension components on the menu.



Our tool features part numbers and specifications that can be filtered through to find the exact component.



Looking for more information? The <u>Suspension Xpress Facts</u> page contains comprehensive information on suspension products. From here, you can access further resources, such as publications, training information, videos and more. Start your suspension search now on MeritorPartsXpress to find the parts and information you need!



watch us on YouTube | follow us on Facebook

Copyright © 2023 All rights reserved.

Our mailing address is:

Meritor 7975 Dixie Highway Florence, Kentucky 41042